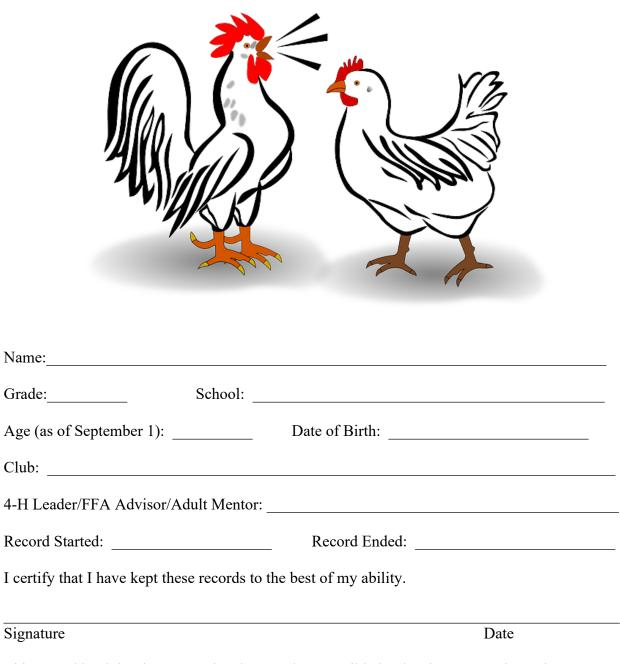
PASCO COUNTY FAIR
POULTRY PROJECT RECORD BOOK
Kindergarten – 2 nd Grade



This record book has been completed as much as possible by the above-named member.

Leader/Advisor/Mentor Signature



Youth Animal Project Agreement (to be completed at beginning of project)

The youth is responsible for caring for the animal, which will include feeding, de-worming, providing fresh clean water, providing a pen, washing, and showing. The youth will use this project as an educational tool to learn skills needed in the livestock industry. This project will also help the youth to accept success and failure as a learning experience. The youth will keep accurate records on their project animal.

I accept these responsibilities.

Date (beginning of project): _____ Signed- (Youth): _____

The parents are responsible for providing financial help, if needed, along with assistance, encouragement and supervision while the youth is raising this animal.

Date (beginning of project): _____ Signed- (Parent or Caretaker): _____

Drug Statement (to be completed at end of project)

I hereby certify that any drug, antibiotic, or biological substance, which may have been administered by myself, or any other person, was done in strict compliance with the manufacturer's label requirements.

Date (end of project): _____ Signed- (Youth): _____

Date (end of project): _____ Signed- (Parent or Caretaker): _____

Acknowledgment of Pasco County Fair General Rules (to be completed at beginning or end of project)

I hereby agree that I have read and understand Pasco County Fairs Safe Handling Practice rules, IAFE National Code of Show Ethics rules, and Livestock Addendum form.

Date:	Signed- (Youth):
Date:	Signed- (Parent or Caretaker):

The purpose of a market animal project is to:

- acquire an understanding of the animal industry by preparing for, purchasing, caring for and keeping records on one or more head of animals
- identify the types and breeds of animals and employ efficient methods of production and marketing.
- understand the business aspect and economics of purchasing animals, feed, facilities and equipment for an animal project
- develop integrity, sportsmanship, and cooperation



List 3 Goals You Want To Accomplish This Project Year

This can be things you want to learn about chickens, things you want to improve from last year or new things you want to try with your project.

1. _____ 2. _____ 3. _____



Project Animal Inventory

Complete the table for the birds that you are showing.

Name	Breed	Hen/Rooster Pullet/Cockerel	Cost \$


Draw a picture of your chicken(s):



Chicken Breed Knowledge

Choose **<u>two</u>** breeds of chickens and do the following:

- 1. List the breeds.
- 2. Decide if each breed is used for meat, eggs, or both.
- 3. Draw and color a picture of the breed.
- 4. Write one interesting fact about the breed.





Project Related Questions

Where did you get your chicken(s) from?

Describe where your chicken(s) live and their shelter.


How often do you work with your chickens? Describe what you do.

Describe anything special that you do to your chickens before a show.



The Parts of a Chicken...

Write in the parts of the chicken AND color it to look like your project chicken.





(Your story may be typed or handwritten by the exhibitor.)

Your story should relate to this years' Skillathon topic. Since the topic changes year to year, the skillathon information will be on the PCF website. This should be a minimum of a 3-5 sentence paragraph and may include a summary of your overall project.



8

Project Story, continued



Project Pictures

Show pictures (4 minimum to 8 maximum) of you and your project. The pictures should show some of the things mentioned in your story and should show you involved in project work. Write a short caption for each picture.



2023

Project Pictures Continued



Record Book Score Sheet

Section	Points Possible	Points Earned
Cover (page 1)	5	
Acknowledgement (page 2)	5	
List 3 Goals (page 3)	10	
Project Animal Inventory (page 4)	10	
Chicken Breed Knowledge (page 5)	10	
Project Related Questions (page 6)	15	
Parts of a Chicken (page 7)	10	
Project Story (page 8-9)	15	
Project Pictures (page 10-11)	10	
Overall Neatness	5	
Total Points	100	

