

Pasco County Fair Dairy Goat Project Record Book Intermediate Division Ages 11 - 13



Name:			
Grade:	Age:	(as of Sept. 1, 2024)	
School:			
Club Name:			
Record Started (Date)			
Ended Record Book (Dat	te)		
I hereby certify that as the kept these records to the		s project, I have personally y.	
Name		Date	
This youth is an active m	nember of the		_ Club
This record book has bee named member.	en completed as r	nuch as possible by the above	9
Leader Signature		Date	

Youth Animal Project Agreement

(To be completed at beginning of project)

The youth is responsible for caring for the animal, which will include feeding, providing fresh clean water, providing a pen, washing, and showing. The youth will use this project as an educational tool to learn skills needed in the livestock industry. This project will also help the youth to accept success and failure as a learning experience. The youth will keep accurate records on their project animal. I accept these responsibilities.

Date	Signed Youth	
	re responsible for providing financial encouragement while the youth is r	1 0
Date	Signed-Parent or Caretake	er
	DRUG STATE	MENT
SUBSTANCI ANY OTHEI		OMINISTERED BY MYSELF, OR TRICT COMPLIANCE WITH THE
Signature of	Youth	Date
Signature of	Parent or Caretaker	 Date

Purpose of this Project

The purpose of any animal project is to help teach youth life skills. Life skills are skills that youth need in order to transition into a healthy, responsible adult. Animal projects specifically target the life skills of:

- **Responsibility:** (feeding and caring for an animal on a regular basis)
- **Determination:** (working with the animal on a regular basis in order to show it.)
- **Record Keeping:** (keeping a record of the animal's health and feeding)
- **Sportsmanship:** (practice being a good winner and a good loser through competition with peers and self)

My Dairy Goat Inventory


Animal Description: Animal number and/or name	Breed	Date acquired or born	Beginning value (lease or purchase price)	Ending value - should increase from beginning
Total Value at Beginning			\$	
Total Value at End				\$


Where did you get your doe/goat?
Why did you choose this breed to show?

Look up the breed in a book or online and give a description of your breed.
Also include the book or website where you found your information.

Identification

Use the diagram below to note your animal's markings. Use crayons or colored pencils to show shading variations.





Project Inventory

This is record of what you have before you start your project, those items you purchase/receive during your project and what you have at the end of your project. This could include brushes, grooming supplies, show box, barns, fences, show halters, lead ropes, etc.

Item Description	Date Purchased	Purchase Price or cost	Note if Sold (S), Discarded (D), Lost (L), Kept (K)
TOTALS	*****	\$	*****

Feed Expenses

This is a record of money that you may have spent on grain, hay and other supplements.

Date	Type (hay, grain, supplements)	Pounds Purchased	Total Cost
Total Feed Expenses	**********	LBS	\$

Feed Page

What is the main ingredient in the feed you feed your dairy goat/doe?
Where do you purchase your feed?
How many bags of feed do you buy at one time?
How many times a day do you feed your animal?
How much do you feed each day?
Do you feed your animal any hay?
If yes, what kind do you feed?

Glue a tag from the feed bag here.

Non-Feed Expenses

List everything that you spend money for that you will **NOT** have at the end of project. (**DO NOT** include feed, hay, and animals) This is the page to include 4-H/FFA club dues, show entry fees, transportation, money for picture developing, Fair memberships, bedding for animal at fair, etc.

Date	Description	Paid To	Cost
		TOTAL COST	\$
			y

Health Record

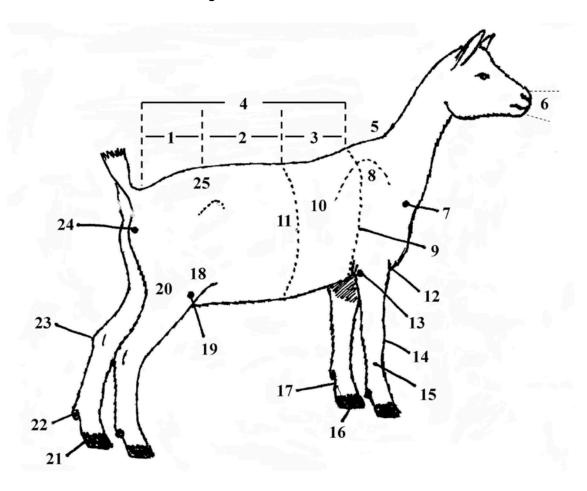
This should include a record of any health related activities (de-worming, vaccinate, or use of a veterinarian's services for any other reason). This should include what you used, how much you used, and what you used it for. Include well animal care (such as health certificate). Fill in all applicable information. If animal was healthy throughout project, make note of that on this page.

Date	Animal Name/ID	Description of Activity	Product Used	Dosage	Withdrawal Time

Kid and Doe Questions

1.	How old should a kid be at weaning?
2.	How old should a doe be at first breeding?
3.	How much milk does your breed of goat produce each day?
4.	What are two ways to dehorn a goat?
5.	What are scours?

Dairy Goat Parts



Next to each part below write in the NUMBER for the part on the goat diagram.

_Barrel	 _Pastern	 Dewclaw
_Topline	_Hoof	 Flank
_Withers	 Point of Elbow	 Thigh
Rump	 _ Chest Floor	 _Point of Shoulder
_Loin	_ Hock	 _Hip
_Chine	 _Knee	 _Pin Bone
_Ribs	 _Muzzle	 _Cannon Bone
_Heart	 _Girth Stifle	 _Shoulder Blade
_Heel		

Project Summary

Expenses Total Project Inventory (pg. 5).....\$ Total Feed Expenses (pg. 6).....\$______ Total Non Feed Expenses (pg. 8).....\$______ Expenses Total.....\$_____ Assets Value of Animal Assets Beginning (pg. 3).....\$ Value of Animal Assets Ending (pg. 3).....\$_____ Difference beginning and ending assets\$ Value of animal (s) at end of project Minus **Total Expenses**

2024-2025 pg. 11

Total Profit or Loss

Pictures of your Project:
(Include 4 – 8 photographs of your project on this page. Tell what you learned and include captions with your pictures. Remember to show the beginning, middle and end of your project.

Pictures (continued)

Your Project Story

Your project story should answer the following questions about your project experience:

- 1) What is the breed of your animal, and where did you get it?
- 2) What new skills did you learn from this project?
- 3) Who helped you with this project?
- 4) What did you like best or least about this project?
- 5) What would you do differently, if anything, next time?

-	

Scoring Sheet Youth Dairy Record Book

Record Book Cover (must be in some type of folder)
Signature Page (Pg. 1, needs all signatures)
Drug Statement (Pg 2, needs all signatures)
Animal Inventory (Pg. 3)
Breed Identification (Pg. 4)
Project Inventory (Pg. 5)
Feed Expenses (Pg. 6)
Feed Questions (Pg. 7)
Other Expenses
Health Record (Pg. 9)
Parts of Dairy Cow
Project Summary (Pg. 10)
Pictures (Pg. 11-12, min. of 4)
Project Story (Pg. 13 -14)
Overall neatness
Total Possible Points
**Your Score
Judges comments