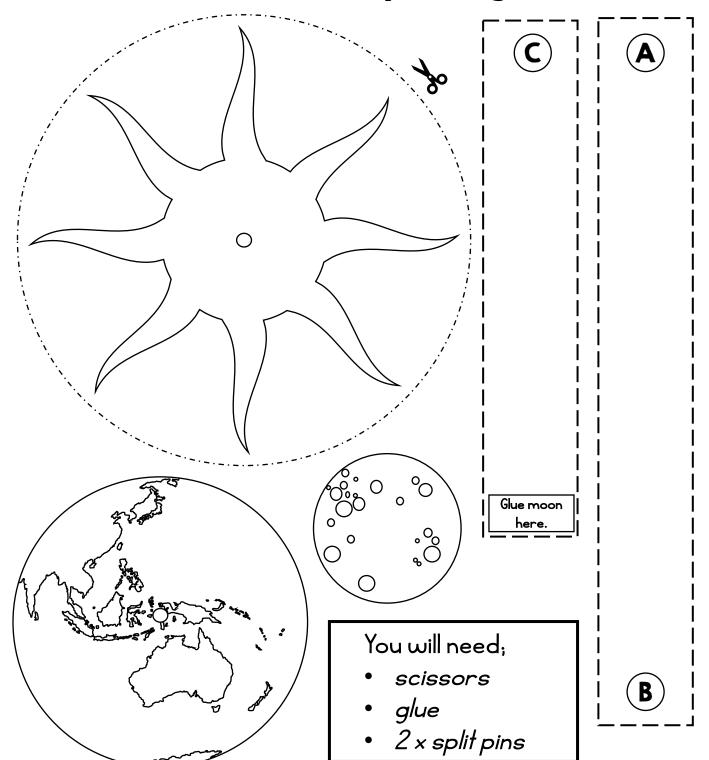
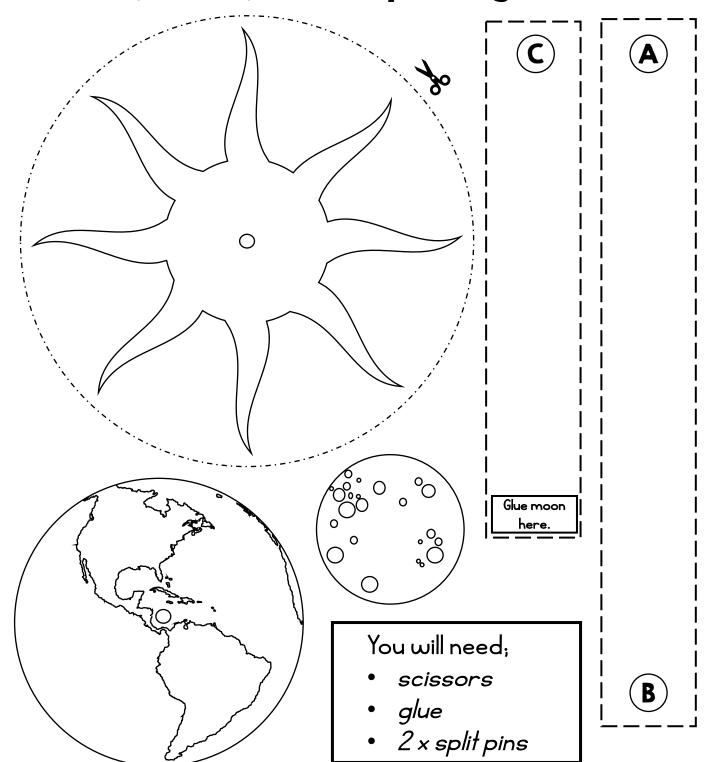
Sun, Earth, Moon Spinning Model



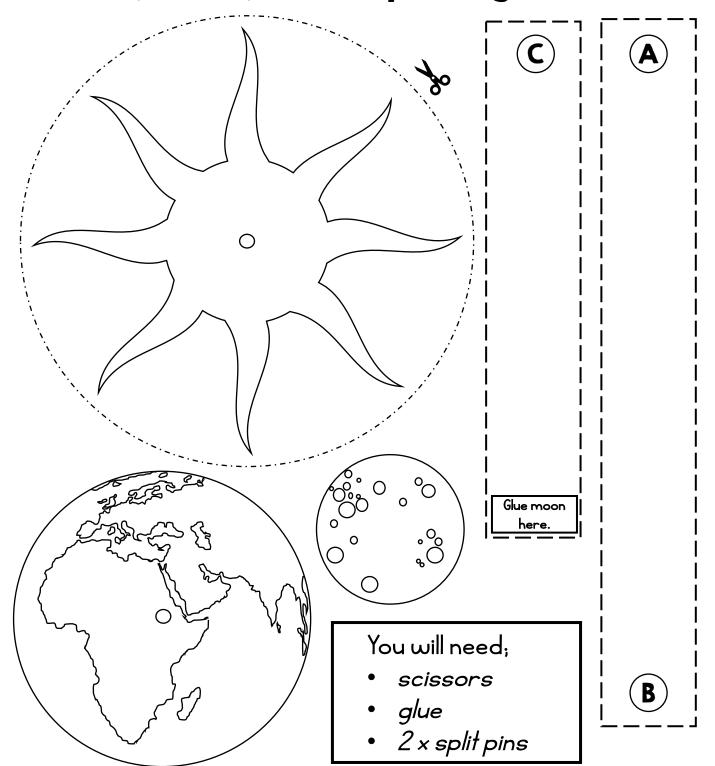
- 1. Colour the sun, earth and moon.
- 2. Cut out all pieces carefully.
- 3. Join **A** to the centre of the sun with a split pin.
- 4. Join **B** and **C** to the centre of the earth with a split pin.
- 5. Glue the moon to the marked spot.

Sun, Earth, Moon Spinning Model



- 1. Colour the sun, earth and moon.
- Cut out all pieces carefully.
- 3. Join **A** to the centre of the sun with a split pin.
- 4. Join **B** and **C** to the centre of the earth with a split pin.
- 5. Glue the moon to the marked spot.

Sun, Earth, Moon Spinning Model



- 1. Colour the sun, earth and moon.
- Cut out all pieces carefully.
- 3. Join A to the centre of the sun with a split pin.
- 4. Join **B** and **C** to the centre of the earth with a split pin.
- 5. Glue the moon to the marked spot.