

MAIN ADDRESS

715 Locust St Evansville, IN 47708

MAIN PHONE NUMBER

(812) 435-5770

MAIN FAX

(812) 435-5500

TECHNICAL PACKET

MANAGEMENT TEAM

General Manager

Alexis Berggren (812) 437-8283 Aberggren@oldnationaleventsplaza.com

Box Office Manager

Cindy Gehring (812) 437-8287 cgehring@oldnationaleventsplaza.com

Director of Operations

Brian Liivak (812) 437-8286 bliivak@oldnationaleventsplaza.com

Event Manager

Natalie Duesler (812) 437-8284 nduesler@oldnationaleventsplaza.com

Sales & Marketing Contact

Ginger Harper (812) 437-8302 bliivak@oldnationaleventsplaza.com

Merchandise Contact

Nick Wallace (812) 437-8303 nwallace@oldnationaleventsplaza.com

Catering Sales Manager

Kasia McMullen-Koontz (812) 437-8301 kkoontz@oldnationaleventsplaza.com

LOADING DOCK

Located on the Walnut St side of the facility

Docks 3 & 4 are dedicated to the Stage
2 Dock Bays located Off-Stage Right, with 50ft flat push to Off-SR storage
8ft w x 10ft h rollup doors – (1) permanent dock plate, (1) moveable dock plate

Freight Elevator to Basement located Off-Stage Right

Docks 1 & 2 are subject to availability and will be discussed during the advance



STAGE INFORMATION

Proscenium width: 57' - 11" Proscenium height: 28'

Wall to Wall Stage Width: 98'

Center Line to Fly Floor Edge: 41'- 5"
Plaster Line to First US Obstruction: 43'
DS Edge to First US Obstruction: 52'

DS Edge of Orchestra Pit to First US Obstruction: 59' - 10"

DS Edge to Plaster Line: 9'

DS Edge of Orchestra Pit at Stage Level to Plaster Line: 16' - 10"

1st Catwalk Throw to DS Center: 62'- 67' 2nd Catwalk Throw to DS Center: 90'- 94' Follow Spot Booth Throw to DS Center: 153'

FOH Mix to DSC: 88'

Lighting & Sound Booth to DSC: 120' Grand Tier Rail to DSC: 93'- 95' Balcony Rail to DSC: 125'- 127'

LABOR

All stage and truck labor is provided through IATSE Local 102 For current stagehand rates, and to advance labor, please contact house Event Manager



Local 102
International Alliance of Theatrical Stage Employees
Evansville, Indiana



RIGGING

DOUBLE PURCHASE system from Tiffen Rigging – Re-roped with multiline in August 2002

49 Line Sets

Operated from SL Fly floor – 10'- 0" above stage floor

Grid Height: 61'- 0" Bottom of Loft: 60'- 0"

Maximum Fly Height: 59'- 0" Battens- See Line Set Schedule

49 – 70'- 0" Double Purchase on 6" centers

4 – 70'- 0" Motorized dedicated Electric battens

2 - Motorized dedicated Orchestra Shell ceiling panels

Arbor Capacity: 2,000lbs (1,000lbs at pipe)

Chain motors can be rigged from the Grid using 4" schedule 80 pipe sections.

Standard safe rigging practices are required.

Dedicated Sound points – located 3'- 0" DS of proscenium

Points DS of Plaster – located 10'- 0" DS of proscenium at every 8'- 0" across

SOFT GOODS

List of available soft goods in Aiken Theatre

Туре	Quantity	Height	Width	Color	Notes
Main Curtain	1	28'	70'	Red	Includes Valance
Border	5	15'6"	70'	Black	
Legs	5 (pairs)	22' 8"	22'	Black	
Travelers	3	22' 8"	70'	Black	



LINESET SCHEDULE

8" Valence 1	Controls from SR
1 1'-5" Main Drape 2 2'-6" 3 3 2'-11" 3'-7" 4 4'-4" 5 5 5' 6 6 5'-8" 5' 6 5'-8" 1st Orchestra Shell 7 7'-5" 7'-11" 8 7'-11" 1st Legs 10 9'-1" 1st Legs 10 9'-1" 1st Legs 10 9'-1" 1st Traveler 12 10'-4" 1st Traveler 14 12'-8" 2nd Border 15 13' 2nd Border 16 13'-8" 2nd Legs 17 14'-2" 2nd Electric 18 15'-10" 3nd Electric 19 16'-9" 2nd Electric 20 16'-9" 2nd Electric 18'-11" 2nd Orchestra Shell 22 18'-11" 2nd Orchestra Shell 23 19'-4" 3nd Legs 24 19'-10" 3nd Legs	
3 2'-11" 3'-7" 1st Electric 4 4'-4" 5 5' 6 5'-8" 6'-5" 7'-5" 8 7'-11" 9 8'-6" 1st Legs 10 9'-1" 11 9'-9" 12 10'-4" 13 11'-5" 15 13' 12-8" 15 13' 16 13'-8" 2nd Legs 17 14'-2" 18 15'-10" 19 16'-3" 20 16'-9" 21 17'-4" 18-17' 21 17'-4" 22 18'-11" 23 19'-4" 24 19'-10" 25 20'-3" 26 20'-7"	
3'-7"	
4 4'-4" 5 5'-8" 6 5'-8" 6 5'-8" 7 7'-5" 8 7'-11" 1st Orchestra Shell 7 9 8'-6" 1st Legs 10 9'-1" 11 9'-9" 12 10'-4" 13 11'-5" 1st Traveler 14 12'-8" 15 13' 2nd Border 16 13'-8" 2nd Legs 17 14'-2" 18 15'-10" 19 16'-3" 20 16'-9" 21 17'-4" 18 18'-1" 2nd Orchestra Shell 22 18'-11" 23 19'-4" 24 19'-10" 3rd Border 25 20'-3" 3rd Legs	
5 5' 6 5'-8" 6'-5" 1st Orchestra Shell 7 7'-5" 8 7'-11" 9 8'-6" 10 9'-1" 11 9'-9" 12 10'-4" 13 11'-5" 14 12'-8" 15 13' 2nd Border 16 13'-8" 2nd Legs 17 14'-2" 15'-1" 2nd Electric 18 15'-10" 19 16'-3" 20 16'-9" 21 17'-4" 18'-1" 2nd Orchestra Shell 22 18'-11" 23 19'-4" 24 19'-10" 3rd Border 25 20'-3" 3rd Legs	
6 5'-8" 6'-5" 1st Orchestra Shell 7 7'-5" 8 7'-11" 9 8'-6" 1st Legs 10 9'-1" 11 9'-9" 12 10'-4" 13 11'-5" 15t Traveler 14 12'-8" 15 13' 2nd Border 16 13'-8" 2nd Legs 17 14'-2" 2nd Electric 18 15'-10" 19 16'-3" 20 16'-9" 21 17'-4" 22 18'-11" 23 19'-4" 24 19'-10" 3rd Border 25 20'-3" 3rd Legs	
Sit Orchestra Shell Sit Orchestra Shell Sit Border Sit Border Sit Border Sit Legs Sit Constant Sit C	
7 7'-5" 8 7'-11" 1st Border 9 8'-6" 1st Legs 10 9'-1" 11 9'-9" 12 10'-4" 13 11'-5" 1 1st Traveler 14 12'-8" 15 13' 2nd Border 16 13'-8" 2nd Legs 17 14'-2" 15'-1" 2nd Electric 18 15'-10" 19 16'-3" 20 16'-9" 21 17'-4" 18'-1" 2nd Orchestra Shell 22 18'-11" 23 19'-4" 24 19'-10" 3rd Border 25 20'-3" 3rd Legs	
8 7'-11" 1st Border 9 8'-6" 1st Legs 10 9'-1" 11 9'-9" 12 10'-4" 13 11'-5" 1st Traveler 14 12'-8" 15 13' 2nd Border 16 13'-8" 2nd Legs 17 14'-2" 18 15'-10" 19 16'-3" 20 16'-9" 21 17''-4" 21 18'-11" 22 18'-11" 22 18'-11" 24 19'-10" 3rd Border 25 20'-3" 3rd Legs	
9 8'-6" 1st Legs 10 9'-1" 11 9'-9" 12 10'-4" 13 11'-5" 1st Traveler 14 12'-8" 15 13' 2nd Border 16 13'-8" 2nd Legs 17 14'-2" 15'-1" 2nd Electric 18 15'-10" 19 16'-3" 20 16'-9" 21 17'-4" 21 18'-1" 2nd Orchestra Shell 22 18'-11" 23 19'-4" 24 19'-10" 3rd Border 25 20'-3" 3rd Legs	
10 9'-1" 11 9'-9" 12 10'-4" 13 11'-5" 1st Traveler 14 12'-8" 15 13' 2nd Border 16 13'-8" 2nd Legs 17 14'-2" 15'-1" 2nd Electric 18 15'-10" 19 16'-3" 20 16'-9" 21 17'-4" 21 18'-1" 2nd Orchestra Shell 22 18'-11" 23 19'-4" 24 19'-10" 3rd Border 25 20'-3" 3rd Legs 26 20'-7"	
11 9'-9" 12 10'-4" 13 11'-5" 14 12'-8" 15 13' 16 13'-8" 2nd Legs 17 14'-2" 15'-1" 2nd Electric 18 15'-10" 19 16'-3" 20 16'-9" 21 17'-4" 22 18'-11" 23 19'-4" 24 19'-10" 3rd Border 25 20'-3" 3rd Legs	
12	
13	
14 12'-8" 15 13' 2nd Border 16 13'-8" 2nd Legs 17 14'-2" 15'-1" 2nd Electric 18 15'-10" 19 16'-3" 20 16'-9" 21 17'-4" 22 18'-11" 2nd Orchestra Shell 22 18'-11" 23 19'-4" 24 19'-10" 3rd Border 25 20'-3" 3rd Legs 26 20'-7"	
15 13' 2nd Border 16 13'-8" 2nd Legs 17 14'-2" 2nd Electric 18 15'-10" 2nd Electric 19 16'-3" 20 16'-9" 21 17'-4" 2nd Electric 21 17'-4" 2nd Orchestra Shell 22 18'-11" 2nd Orchestra Shell 23 19'-4" 3nd Border 24 19'-10" 3nd Border 25 20'-3" 3nd Legs 26 20'-7"	
16 13'-8" 2"d Legs 17 14'-2" 15'-1" 2nd Electric 18 15'-10" 19 16'-3" 20 16'-9" 21 17'-4" 18'-1" 22 18'-11" 23 19'-4" 24 19'-10" 25 20'-3" 26 20'-7"	
15'-1" 2 nd Electric 18 15'-10" 19 16'-3" 20 16'-9" 21 17'-4" 18'-1" 2 nd Orchestra Shell 22 18'-11" 23 19'-4" 24 19'-10" 3 rd Border 25 20'-3" 3 rd Legs 26 20'-7"	
18	
19 16'-3" 20 16'-9" 21 17'-4" 18'-1" 22 18'-11" 23 19'-4" 24 19'-10" 25 20'-3" 26 20'-7"	
20 16'-9" 21 17'-4" 18'-1" 2nd Orchestra Shell 22 18'-11" 23 19'-4" 24 19'-10" 25 20'-3" 26 20'-7"	
21 17'-4" 18'-1" 2nd Orchestra Shell 22 18'-11" 23 19'-4" 24 19'-10" 3rd Border 25 20'-3" 3rd Legs 26 20'-7"	
18'-1" 2 nd Orchestra Shell 22 18'-11" 23 19'-4" 24 19'-10" 3 rd Border 25 20'-3" 3 rd Legs 26 20'-7"	
22 18'-11" 23 19'-4" 24 19'-10" 3 rd Border 25 20'-3" 3 rd Legs 26 20'-7"	
23 19'-4" 24 19'-10" 3rd Border 25 20'-3" 3rd Legs 26 20'-7"	
24 19'-10" 3rd Border 25 20'-3" 3rd Legs 26 20'-7"	
25 20'-3" 3 rd Legs 26 20'-7"	
26 20'-7"	
27 21'-3"	
28 22'-7" 2 nd Traveler	
29 23'-4"	
24'-5" 3 rd Electric	
30 25'-6"	
31 26'-3" 4 th Border	
32 27'-1" 4 th Legs	
33 28'-8"	
34 29'-3" 35 29'-10"	
36 30'-8"	
37 31'-1"	
38 31'-9" 5 th legs	
39 33'-2"	
40 34'-2"	
41 35'	
42 35'-10" 5 th Border	
36'-10" 4 th Electric	
43 37'-8" 3 rd Traveler	
44 38'-8"	
45 39'-5"	
46 40'-1"	Foresterior
47 41' 4 th Traveler	
48 41'-8" Cyc 49 42'-5"	Empty track
Notes Width of stage is 101' from wall to wall Plaster line to back wall is 44' Double purch	Very close to back wall



ORCHESTRA PIT

Hydraulic Orchestra Pit

- Stage Level
- Floor Level Rows AAA, BBB, CCC
- Pit Level

Pit= 40ft at widest point x 12ft at deepest point

SHOW POWER

Amps	Location
800, 208V	Mid Stage Right
800, 208V	Mid Stage Left

Bare wire tails

Dedicated sound ground available at both locations.

LIGHTING CONTROL & DIMMING

ETC Ion console with tablet running ARFR software House Light Control located:

- Lighting Booth
- FOH Mix
- Stage Manager Panel DSR

#	Model	Location
18	Source 4 PAR w/ lens kits	On stage 1 st Electric
6	Source 4	On stage 1 st Electric
18	Source 4 PAR w/ lens kits	On stage 2 nd Electric
6	Source 4	On stage 2 nd Electric
18	Source 4 PAR w/ lens kits	On stage 3 rd Electric
6	Source 4	On stage 3 rd Electric
6	3 color Cyc lights	On stage 4 th Electric
22	Source 4 26 Degree Ellipsoidal	1 st Catwalk (nearest to stage)
18	Source 4 19 Degree Ellipsoidal	2 nd Catwalk (furthest from stage)
5	Source 4 10 Degree Ellipsoidal	2 nd Catwalk (furthest from stage)
12	Source 4 5 Degree Ellipsoidal	Balcony Rail
4	Source 4 10 Degree Ellipsoidal	Balcony Rail
4	2K Strong Xenon Super Trouper	Spot Booth



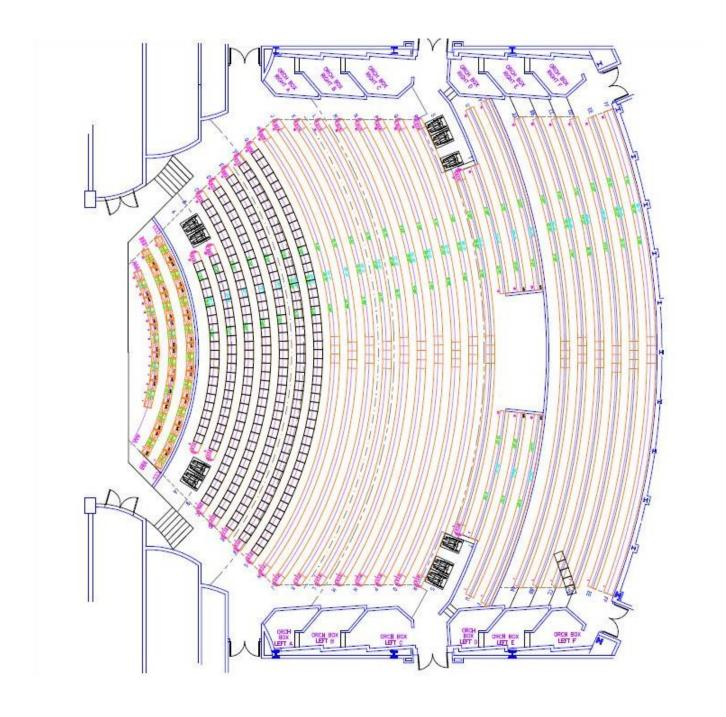
DIMMER SCHEDULE

1-4	Followspot Booth			
5-16	1st Balcony Rail			
17-22	2 nd Balcony Box Seat House Left			
23-28	2 nd Balcony Box Seat House Right			
29-40	2 nd Balcony Rail			
41-82	2 nd Catwalk			
83-127	1st Catwalk			
128-145	Proscenium Catwalk			
146-151	House Left Box Boom 1			
152-157	House Right Box Boom 1			
158-163	House Left Box Boom 2			
164-169	House Right Box Boom 2			
170-173	Orchestra Pit Stage Right			
174-177	Orchestra Pit Stage Left			
178-217	1 st Electric			
218-257	2 nd Electric			
258-297	3 rd Electric			
298-337	Cyc Electric			
	Drop Box – Dimmer #'s available			
	Drop Box			
410-417	Down-Stage Right Proscenium Wall			
418-425	Down-Stage Left Proscenium Wall			
426-433	Up-Stage Right Proscenium Wall			
434-441	Up-Stage Left Proscenium Wall			
445-462	1st Orchestra Shell Electrics	Dedicated		
463-480	2 nd Orchestra Shell Electrics	Dedicated		
494-505	Down-Stage Platform Zipstrips	Dedicated		
506-513	Up-Stage Platform Zipstrips	Dedicated		
514-517	Proscenium Catwalk			

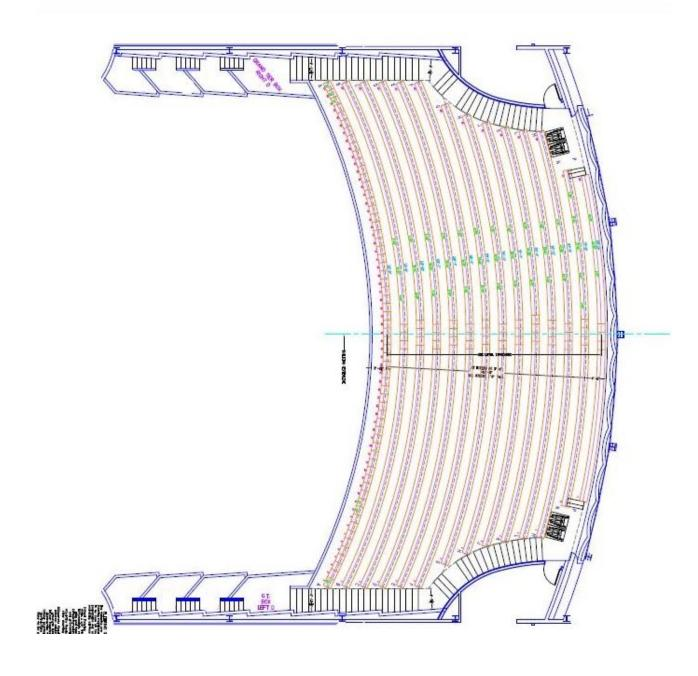
AUDIO

- DDA CS3/ 40 channel Audio board located in Sound Booth
- Left and right stack has EAW MH660E long throw md/hi, 2 BV525 long throw bass, and MH690IE mid throw mid/hi.
- 93dB Max
- The center cluster has EAW AS690 mid/hi/low, and MH690IE hi/mid/short throw.
- There are MK2194 speakers positioned on the catwalks, and various other smaller speakers on the pit lip and under balconies.
- Crown Com-tech 410, 810, and 1610 Amps
- EV EQ-131 Equalizers
- EAW MX8750 processors
- Rane AD22B digital delays
- Rane PE17 parametric equalizers
- Compressors
- 360 Systems Instant Replay machine
- PA rooms are located DSL and DSR in which to situate amps and stacks.
- FOH Mix located at Orchestra rear. House tie-in can be accomplished here, or backstage.
- (3) 12" conduits run from FOH to the orchestra pit. Road snakes must use these, as there are no center aisles in the auditorium.

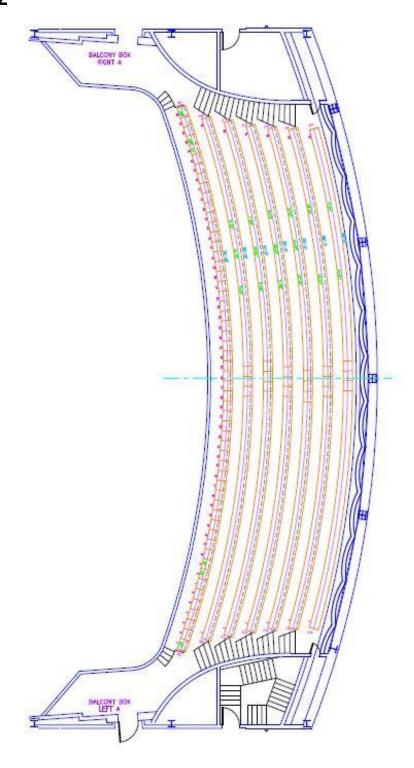
Orchestra Level

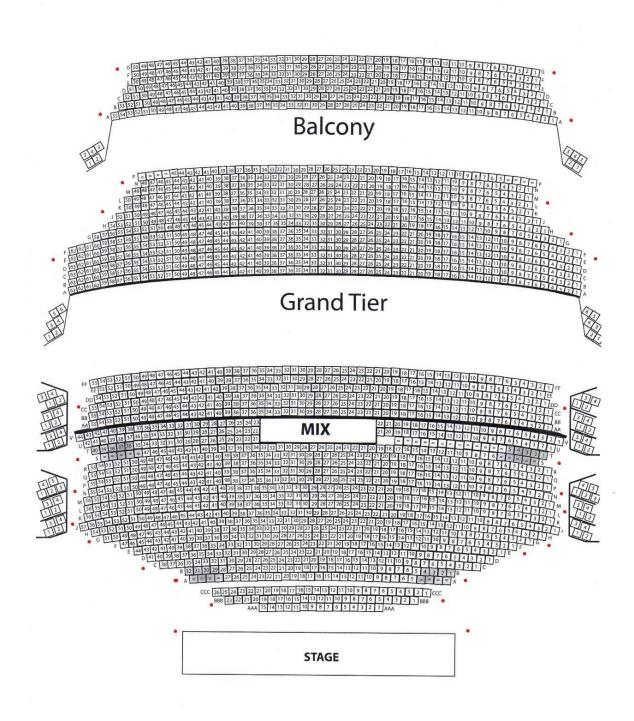


Grand Tier

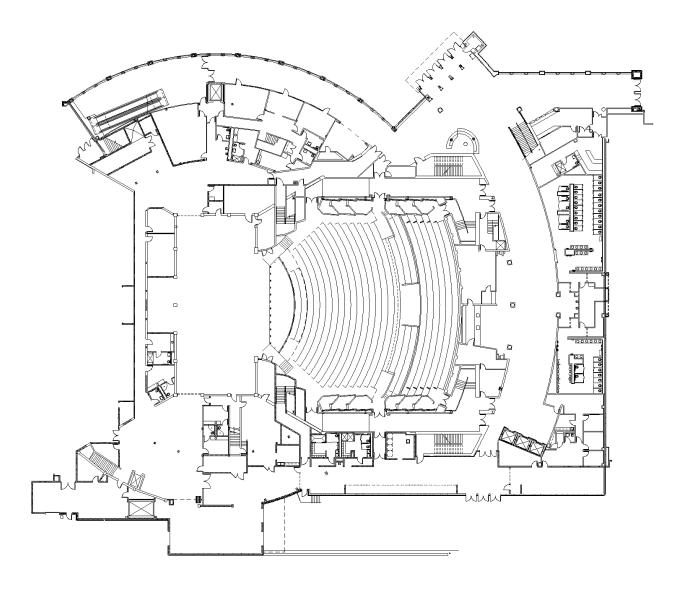


Balcony

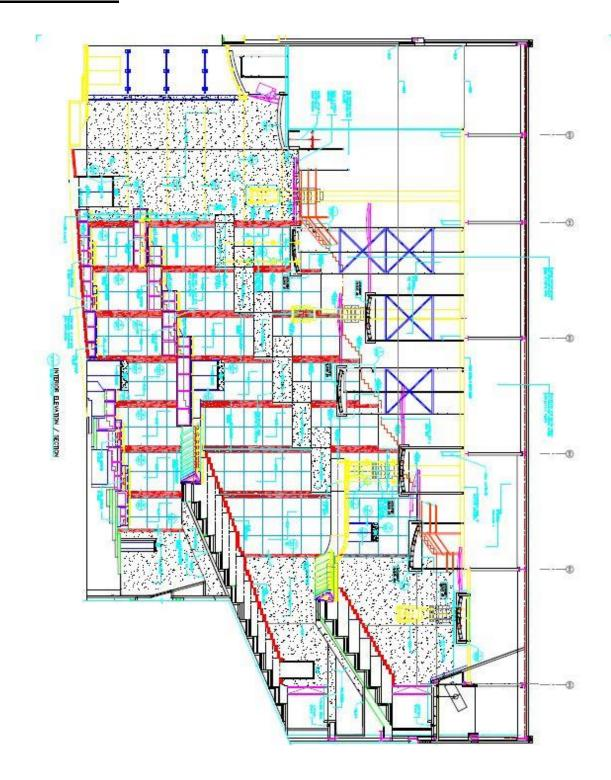




Ground Plan



Section View



DRESSING ROOMS

Room #	Location	Sink	Toilet	Shower
101	Off Right	1	1	1
102	Off Right	1	1	1
103	US Crossover	1	1	1
104	US Crossover	1	1	1
105	Off Left	1	1	1
LL1	Basement	1	1	1
LL2- chorus	Basement	3	3	3
LL3	Basement	1	1	1
LL4- chorus	Basement	3	3	3
LL5	Basement	1	1	1
LL6	Basement	1	1	1
LL7	Basement	1	1	1

PRODUCTION ROOMS

Room	Location	Notes
Wardrobe	Off Right	2 washers, 2 dryers
Production office	US Crossover	Hardline internet available
Tech office	US Crossover	
Orchestra room	Basement	



MISCELLANEOUS INFORMATION

Box Office

Tickets sold through our box office or Ticket Master (www.ticketmaster.com)

Box Office Phone: 812-435-8200

Regular Hours: 10am – 5pm, Monday – Friday

Food and Beverage

SAVOR... exclusive catering

All catering serviced in house. Menus must be prearranged and can accommodate almost any request.

Hotels

Name	Address	Phone #	Distance
DoubleTree by Hilton	601 Walnut St Evansville, IN 47708	812-423-5002	.1 mile
Tropicana Evansville	421 NW Riverside Dr Evansville, IN 47708	812-433-4000	1.0 mile
Le Merigot	615 NW Riverside Dr Evansville, IN 47708	812-433-4700	1.0 mile
Hampton Inn	5701 US-41	812-464-1010	6.1 miles
Evansville Airport	Evansville, IN 47711		
Holiday Inn Evansville	7101 US-41 North	812-867-7999	6.5 miles
Airport	Evansville, IN 47725		